## **AERO - SINGLE ROLLER SYSTEM S45**

AERO Single Chain Winder 1a Our new AERO single roller system, offers a premium aesthetically pleasing and technologically advanced solution. Controlled with either a chain RB12-3100-xxx140 - Chain Control LH or independent spring mechanism, the shade will open and close to your preferred top and bottom locations in a smooth and controlled motion, RB12-3100-xxx240 - Chain Control RH with one simple touch. 1b AERO Connector - Chain Winder/Booster RB12-4510-xxx045 **AESTHETICAL FEATURES** Minimal light gaps 2. AERO Single Chainfree Control | S45 Compatible with S45 System bracket covers for a neat finish. RB12-3200-xxx040 - Chainfree Control Optional CF90 Cassette Fascia in square or round profiles. 3 Booster Uni. RB12-4500-xxx045 - Short **PRODUCTION / ASSEMBLY FEATURES** RB12-4501-xxx045 - Light Easy pre-tensioning through control bracket Revolutionary top and bottom limit setting function, with easy push button control. RB12-4502-xxx045 - Standard Color coded LH & RH hardware for guick & easy assembly. RB12-4503-xxx045 - Heavy Duty Self-locating chain winder feature for effortless installation. ٠ 6000 Booster Decelerator 1. RB12-7101-xxx145 - LH **FUNCTIONAL BENEFITS** Ta Ib RB12-7102-xxx245 - RH Semi-Automatic functionality - auto rise and manual lowering ٠ 5 AERO Limiter Idle End . Alternative chainfree operation Top and bottom limit settings for a refined user experience. RB12-6001-xxx145 - LH Can be installed onto ceiling, wall or inside mount applications. RB12-6002-xxx245 - RH Patent protected S45 Aluminum Tube Decelerator for smooth controlled movement. 11 RB93-044#-000580 - LIGHT, STD or HD Compatible with Easy-Link (refer to charts) AERO Single LX Bracket – Chain Winder/Limiter RB12-2100-xxx040 - Chain Control RB12-2200-xxx040 - Chainfree Control Bracket Cover LX/VX 8 7 8 RB08-4151-xxx040 9 D30 SILENT Medium Alum. Bottom Rail RB91-1232-xxx580 10 D30 Medium Bottom Rail End Caps RB91-2131-xxx002 11 Chain and Accessories # = size, LLL = length, xxx= colour COLOR RANGE 10 \*LH Control Shown pure white silver grey SYSTEM UPGRADES SYSTEM OPTIONS 069 338 Mounting Rail Round Cassette Square Cassette Easy-Link CHAIN CONTROL 

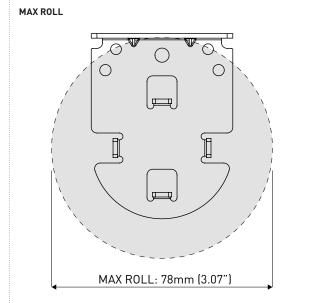
## SYSTEM INDEX






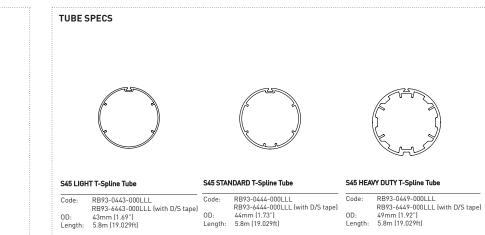


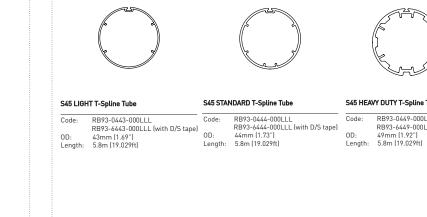
## SPECIFICATIONS





CONTROL TYPE	CONTROL END		LIMITER END	
	With Covers	WithOUT Covers	With Covers	WithOUT Covers
CHAIN CONTROL	18mm (0.71")	16mm (0.63")	17mm (0.67")	15mm (0.59")
CHAINFREE CONTROL	15mm (0.59")	14mm (0.55")	17mm (0.67")	15mm (0.59")







SYSTEM CAPACITY WIDTH (ft) 4 6 10 12 14 2 8 2.0 4.0 DROP (ft) 6.0 8.0

LEGEND	DESCRIPTION	
	S45 LIGHT   STANDARD   HEAVY DUTY	
	S45 STANDARD   HEAVY DUTY	
	S45 HEAVY DUTY	
	EASY-LINK	
	OUTSIDE SPECIFICATION	

AUSTRALIA | EUROPE | USA info@rolleaseacmeda.com | rolleaseacmeda.com ©Copyright 2016 Rollease Acmeda Group